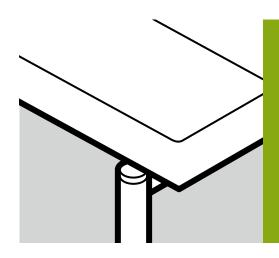
design made in germany Wilkhahn



Cana[™].

890 range. Technical details.

Function

Versatile uphostered bench with backrest, which may be used as a two seater (with armrests folded down), as a three seater (with armrests folded up) or as a lounger (with seat pulled out). For use in informal meeting environments, such as receptions, foyers, lobbies, single offices or homes. Folded down, armrests may be used as side tables.

Frame

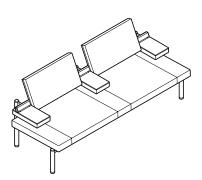
Steel tube, backrest frame and hinges in aluminium, coated, silver satin finish. Black, adjustable polyamide glides for soft and hard floors.

Seat

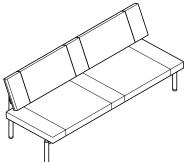
Solid beech frame, lacquered in black, with elasticated membrane. Seat can be pulled out from 78 cm (30³/₄") to 90 cm (35³/₈"). Upholstery with rubberized coconut matting and wool fleece underlay.

Armrests and backrests

Maple, beech or walnut veneered laminboard with concealed solid beech lipping, natural finish. Upholstery with rubberized coconut matting and wool fleece underlay. Armrests fold up.



890/6 **□**42 **□**85 **□**200 **□**78/90 (□16¹/₂" □33¹/₂" □78³/₄" □30³/₄"/35³/₈")



Lining Cana benches up with one another produces versatile seating. By folding down the armrests, you can also create different zones. By simply pushing the seat forward, Cana becomes a comfortable

Key to symbols

☐ Seat height

□ Overall height

⊟ Width

■ Depth